# **SmartLi Series**

### Introduction

SmartLi is a battery energy storage system developed by Huawei for UPS, which has the features of safety and reliability, long lifespan, space saving and easy maintenance. LFP is the safest cell of Li-ion battery. The unique active current balance control technology supports the mix use of new and old batteries, which reduces Capex (Capital Expenditure). Three-level BMS system realizes intelligent battery management with Huawei UPS and Network management system, which reduces Opex (Operating Expense).

### **Application Scenarios**

- Data centers in headquarter or disaster recovery data centers
- Internet data centers
- Large cloud computing data centers



SmartLi 3.0 ST

### Features & Value

#### Reliable

- Long cycle lifespan, cycle lifetime can be up to 5000 times
- Highly stable LFP cell, no fire after thermal runaway
- · Three-level BMS system ensures reliability
- Battery Module-level fire extinguishing, precise and quick fire fighting

#### Efficient

- High power density, saving 70% footprint
- Smart BMS system, saving 80% routine O&M costs

#### Simple

- Active current balance control, supporting new and old battery cabinets mixed using, flexible to expand
- Smart active voltage balance control, Battery strings of different numbers of lithium batteries can be connected in parallel <sup>①</sup>
- Automatic grouping and capacity check, reducing manual capacity test costs and avoiding power failure risks

①If a single module is faulty, remove the faulty module and connect the other modules in series to restart the system.



### **System Specifications**

ltem		Description		
Basic	Product Model	SmartLi		
	Battery Cell Material	LiFePO4(6C)		
	Charging Current	≤ 1C, 0.5C by default		
	Maximum discharge current (battery module)	459A		
	Maximum discharge current (battery cabinet)	630A (6+6) (7+7) (8+8), 315A (6+0) (7+0) (8+0)		
	Cycle Life	5000 cycles @ 50% DOD		
	Nominal Capacity	162Ah / 82.94kWh (8+8);162Ah / 72.57kWh (7+7); 162Ah / 62.20kWh (6+6);		
	Capacity for calculating the backup time <sup>2</sup>	153Ah / 78.33kWh (8+8);153Ah / 68.54kWh (7+7); 153Ah / 58.75kWh (6+6);		
	Weight	1100kg(8+8);1000kg(7+7);900kg(6+6)		
Parameters	Dimension (W*D*H)	600mm*850mm*2000mm		
	Self Discharge	≤5% (0-30°C/3 months)		
	Fire protection	Module-level		
	Communication Interface	FE, RS485, Dry contacts		
	Protection	Over temperature, over current, short circuit, over charge/discharge, etc.		
	Design Life	15 years		
	Certification	UL1642,UL1973, UN38.3, UL9540A, IEC62619, IEC62133, ,IEC62477, IEC62040		
	Compatibility	Huawei UPS, third-party UPS/HVDC		
	Discharge capability	300 kW@10 minutes or 200 kW@15 minutes (7+7, 20- 30°C)		
Environment	IP Protection Level	IP21 according to IEC60529 standard		
	Storage Temperature Transportation	0°C - 40°C		
	Temperature	-40°C to 60°C		
	Operating Temperature	0°C - 40°C (20-25° C is recommended)		
	Relative Humidity	5% - 95% 0 - 4000m. Derating is required if the altitude exceeds		
	Max. Operating Altitude	1000 m*		

### **Battery Module and Cabinet Specifications**

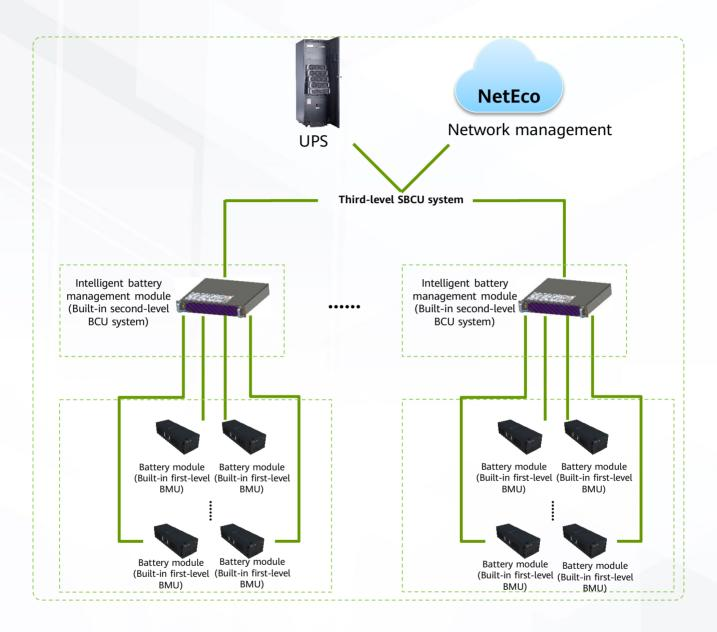
7

	Cell	Module	Full Cabinet	Half Cabinet
Configuration	Single cell	20S3P	2 groups	1 group
Nominal Capacity	27Ah	81Ah	162Ah	81Ah
Capacity for calculating the backup time	25.5Ah	76.5Ah	153Ah	76.5Ah
Nominal Voltage	3.2Vdc	64Vdc	512Vdc(8+8) 448Vdc(7+7) 384Vdc(6+6)	512Vdc(8+0) 448Vdc(7+0) 384Vdc(6+0)
Charging Voltage	3.4Vdc	68Vdc	544Vdc(8+8) 476Vdc(7+7) 408Vdc(6+6)	544Vdc(8+0) 476Vdc(7+0) 408Vdc(6+0)
Dimension(W*D*H: mm)	21*100*140	210*765*160	600*850*2000	600*850*2000
Weight	605g	50kg	1000kg@7+7	650kg@7+0

2 The backup time is calculated based on the capacity 68.54 kWh and the capacity under different backup time or discharge rates. 68.54kWh=25.5Ah\*3\*2\*3.2V\*20\*7 (The battery cell is 27 Ah. The margin is calculated based on the reserved 25.5 Ah. For details, refer to the battery cell certification report.)

#### FusionPower SmartLi

### Monitoring



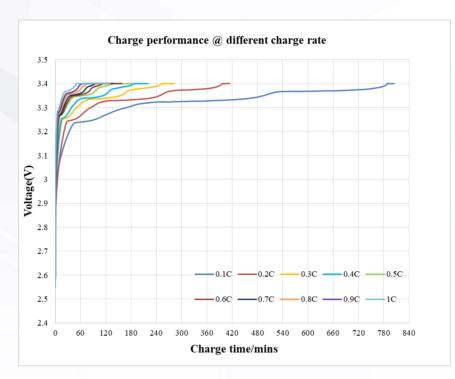
# Monitoring

	BMU	BCU	SBCU
Monitored Object	Battery Pack	Battery Rack	System
Function Description	<ul> <li>Measure the cell voltage, temperature.</li> <li>Electrochemical cell voltage equalization;</li> <li>Communicates with the BMS.</li> <li>Save the battery module fault information</li> </ul>	<ul> <li>Manages all BMUs</li> <li>Collects statistics on the battery voltage, temperature, SOC, and SOH, and reports the statistics to the SBCU.</li> <li>Detects the charge and discharge currents of battery strings to adjust the parallel current sharing.</li> <li>Protects the hardware and batteries against exceptions, disconnects the loop in a timely manner when an exception occurs, and reports the exception to the SBCU.</li> <li>Save the battery cabinet fault information.</li> </ul>	<ul> <li>Displays the total voltage, SOC, SOH, current, and temperature of the battery system, and battery information of each battery cabinet.</li> <li>Receives common parameters reported by each BCU and saves local data.</li> <li>Receives alarms and protection events reported by the BCU and saves the events locally.</li> <li>Communicates with the UPS, provides human-machine interaction, communications ports, and permission management for local and remote operations, sets battery management system parameters, and upgrades programs.</li> </ul>
Measurement	Cell voltage	Cabinet Voltage	System Voltage
Parameter	Cell temperature	Cabinet Current	System Current
Measurement Precision	$\pm 0.01V$ (Cell voltage) $\pm 2^{\circ}C$ (Cell temperature)	±0.3V (Module voltage) ±2% (current >40A); 3A (current <40A)	±1% (voltage) ±5% ( SOC )
	Battery Module Cell Voltage	Battery Cabinet Voltage	Battery System Voltage
Display information	Battery Module SOH Battery Module SOC	Battery Cabinet Current Battery Cabinet SOC	Battery System Current Battery System SOC
	Battery Module Maximum Cell Voltage	Battery Cabinet SOH	Battery System SOH
	Battery Module Minimum Cell Voltage	Battery Cabinet Maximum Cell Voltage	Battery System Maximum Cell Voltage
	Battery Module Maximum Cell Temperature	Battery Cabinet Minimum Cell Voltage	Battery System Minimum Cell Voltage
	Battery Module Minimum Cell Temperature	Battery Cabinet Maximum Cell Temperature	Battery System Maximum Cell Temperature
		Battery Cabinet Minimum Cell Temperature	Battery System Minimum Cell Temperature
		Discharge Times	Battery Capacity
		Discharge Capacity	Discharge Times Discharge Capacity
			Discharge capacity

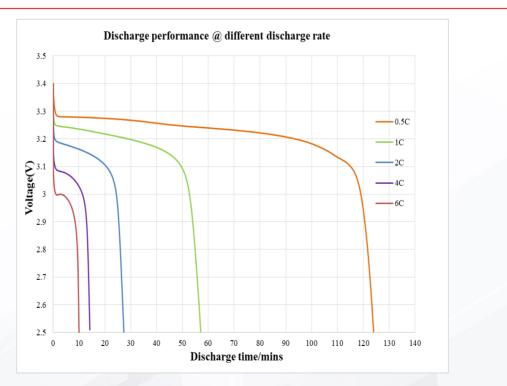
## **Protection Function**

Alarm Type	Alarm Description	Alarm Cause	Alarm Acknowledgment Time	Solution	
Battery charge protection	Battery charging low temperature protection	The battery temperature is lower than 0°C.	30 seconds	Alarm, charging stop	
	Battery charge overtemperature protection 1	The battery temperature exceeds 60° C.	30 seconds		
	Battery overvoltage protection 1	The battery voltage is higher than 3.65 V.	1 second	Stop charging	
	Battery string overvoltage protection 1	The battery string voltage is greater than 3.525NV.	1 second		
	Battery cluster overvoltage protection 1	The battery string voltage is greater than 3.525NV.	1 second		
	Battery overvoltage protection 2	The battery voltage is higher than 3.9 V.	1 second	Disconnect the battery switch	
	Battery charge overtemperature protection 2		30 seconds		
	Battery string overvoltage protection 2	The battery string voltage is greater than 3.65 N V.	1 second		
	Battery cluster overvoltage protection 2	The battery string voltage is greater than 3.625 N V.	1 second		
	Battery charging overcurrent protection	Greater than 300 A	20 ms		
	Battery low voltage protection 1	The battery voltage is lower than 2.5 V (the value range is 2.5 V to 2.8 V).	600 ms		
	Battery discharge overtemperature protection 1	The battery temperature exceeds 65°C.	20 seconds.	Alarm, discharge termination	
	Battery string low voltage protection	The battery pack voltage is less than 2.55N V	2 seconds		
Battery discharge protection	Battery cluster low voltage protection	LIIdii 2.JJINV.	2 seconds		
	Battery low voltage protection 2	The battery voltage is lower than 2.3 V.	700 ms	Turn off the battery switch.	
	Battery discharge low temperature protection	The battery temperature is lower than 0°C.	30 seconds		
	Battery discharge overtemperature protection 2	The battery temperature exceeds 67°C.	10 seconds		
	protection	Greater than 930 A (7 + 7 full cabinet)	12 seconds.		
	Battery charging low temperature alarm	The battery temperature is lower than 5°C.	30 seconds	Alarm	
	Battery charge overtemperature alarm	The battery temperature exceeds 55° C.	60 seconds		
Battery charge alarm	Battery overvoltage alarm	The battery voltage is higher than 3.8 V.	5 seconds		
battery charge atarin	Battery cluster overvoltage alarm	The battery cluster voltage is greater than 3.55 N V.	5 seconds		
		The battery string voltage is greater than 3.60 N V.	5 seconds		
	Battery charge overcurrent alarm	Greater than 192 A	5 seconds		
	Battery discharge low temperature alarm	The battery temperature is lower than 5°C.	30 seconds	Alarm	
	Battery discharge overtemperature alarm	Lilan 60 C.	30 seconds		
	Battery low voltage alarm	The battery voltage is lower than 2.9 V and the SOC is less than or equal to 60%.	5 seconds		
	Low battery string voltage alarm	The battery string voltage is lower than 2.95 N V and the SOC is less than or equal to 60%.	5 seconds		
Battery discharge alarm	Low battery cluster voltage alarm	The battery cluster voltage is below 2.8N V.	5 seconds		
	Battery discharge overcurrent alarm	Greater than 870 A (7 + 7 full cabinet)	10 seconds		
	cell voltage imbalance	The highest voltage of the cell is greater than or equal to 3.3 V and the voltage difference between the cell and the lowest voltage is greater than or equal to 500 mV.	60 minutes	Alarm	
	Cell temperature imbalance	Difference between the highest temperature and the lowest temperature of the cell $\ge 20^{\circ}$ C	5 minutes	Alarm	
Battery health alarm	Battery string replacement alarm	Battery string SOH < 70%	Immediately	Alarm	

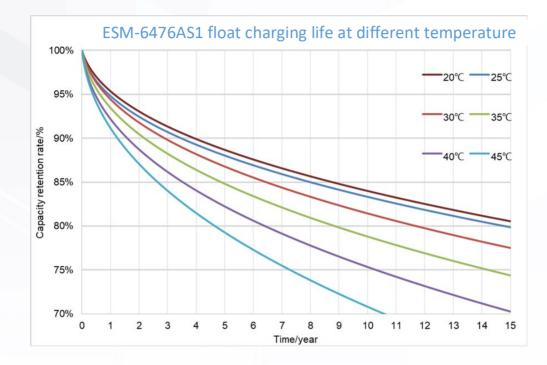
### **Charge at Different Charging Tate**



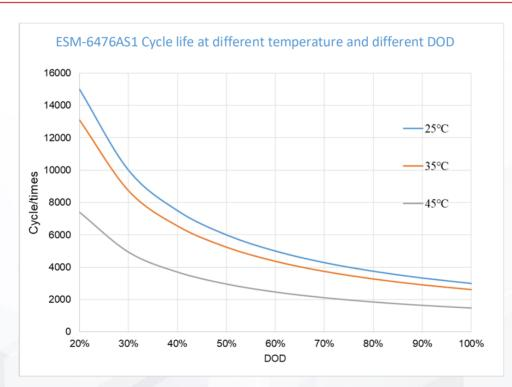
### Discharge at Different Discharge Rate



### Lifetime at Different Temperature



### Cycle Lifetime at Different Temperature and DOD



Copyright © Huawei Technologies Co., Ltd. 2021. All rights reserved.

No part of this document may be reproduced or transmitted in any form or by any means without prior written consent of Huawei Technologies Co., Ltd.